



CALLA CHANDELIER

CALLA CHANDELIER

MODEL NO JPSCCH-01

Hand-blown, sculpted glass crystal pieces suspended from an adjustable solid brass armature.

AS SHOWN (IN PHOTO)

6 glass pieces, 3 tiers - approx. dimensions 70 $^{\circ}L$ x 52 $^{\circ}W^*$ x 12 $^{\circ}H$ Glass - smoke with iridescence Metal - oil rubbed blackened steel

DIMENSIONS

Available in three sizes:

4 glass pieces, 2 tiers - approx. dimensions $60\text{"L} \times 48\text{"W*} \times 9\text{"H}$ 6 glass pieces, 3 tiers - approx. dimensions $70\text{"L} \times 52\text{"W*} \times 12\text{"H}$ 8 glass pieces, 4 tiers - approx. dimensions $80\text{"L} \times 66\text{"W*} \times 14.5\text{"H}$

*Arms can be rotated around center, allowing the fixture to be displayed in various arrangements, which will affect the overall width.

Glass - large approx. 12"W x 9"D x 3"H small approx. 9"W x 7"D x 3"H

Glass dimensions may vary slightly due to sculpted process

ELECTRICAL

6w incandescent bulb per socket included

AVAILABLE FINISHES


Glass - see glass finish list

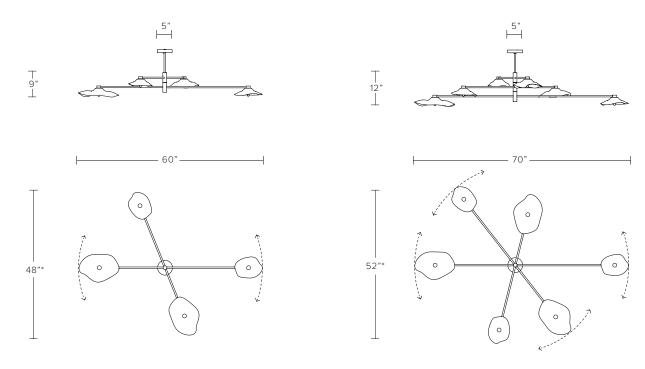
Metal - satin brass (standard), oxidized brass, satin nickel, oil rubbed blackened steel or light oil rubbed blackened steel

ADDITIONAL NOTES

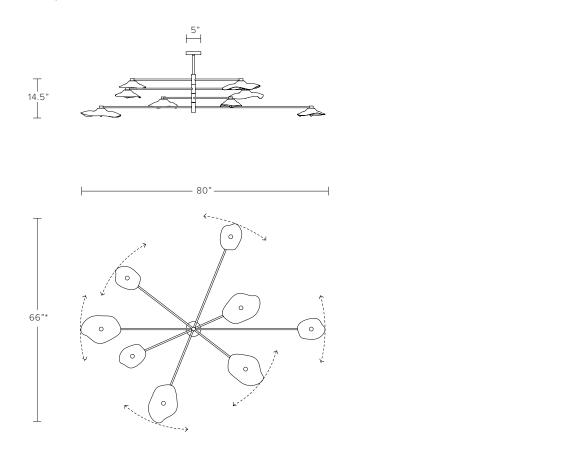
Lead time is 10-12 weeks, additional 2-3 weeks for premium glass

UL listed.





8 PIECE, 4 TIER 80"L X 66"W* X 14.5"H







2135 E. WESTMORELAND ST. PHILADELPHIA PA 19134 T 215 426 7667 F 215 426 2446 JOHNPOMP.COM